

State (State)

File: Blocks 1,3,10_Household Characteristics

Overview

Type: Discrete Valid cases: 32669
Format: character Invalid: 0
Width: 2
















Questions and instructions

LITERAL QUESTION

State

CATEGORIES

Value	Category	Cases	
01	Jammu & Kashmir	671	 2.1%
02	Himachal Pradesh	480	 1.5%
03	Punjab	820	 2.5%
04	Chandigarh	112	 0.3%
05	Uttaranchal	318	 1.0%
06	Haryana	572	 1.8%
07	Delhi	597	 1.8%
08	Rajasthan	1459	 4.5%
09	Uttar Pradesh	3588	 11.0%
10	Bihar	1784	 5.5%
11	Sikkim	288	 0.9%
12	Arunachal Pradesh	420	 1.3%
13	Nagaland	252	 0.8%
14	Manipur	604	 1.8%
15	Mizoram	448	 1.4%
16	Tripura	576	 1.8%
17	Meghalaya	384	 1.2%
18	Assam	1172	 3.6%
19	West Bengal	2608	 8.0%
20	Jharkhand	820	 2.5%

21	Orissa	1028	 3.1%
22	Chhatisgarh	496	 1.5%
23	Madhya Pradesh	1686	 5.2%
24	Gujarat	1016	 3.1%
25	Daman & Diu	96	 0.3%
26	Dadra & Nagar Haveli	96	 0.3%
27	Maharashtra	2836	 8.7%
28	Andhra Pradesh	2112	 6.5%
29	Karnataka	1452	 4.4%
30	Goa	64	 0.2%
31	Lakshadweep	64	 0.2%
32	Kerala	1076	 3.3%
33	Tamilnadu	2327	 7.1%
34	Pondicherry	208	 0.6%
35	Andaman & Nicobar Is.	139	 0.4%

Warning: these figures indicate the number of cases found in the data file. They cannot be interpreted as summary statistics of the population of interest.

Imputation and Derivation

DERIVATION

This variable has been derived from the variable "State region" to enable the users to easily access state wise data.